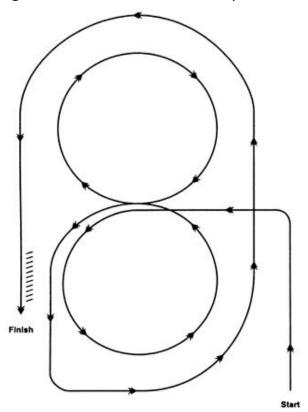
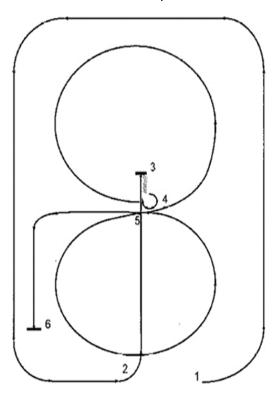
Pageant Divisions: Horsemanship Pattern 1



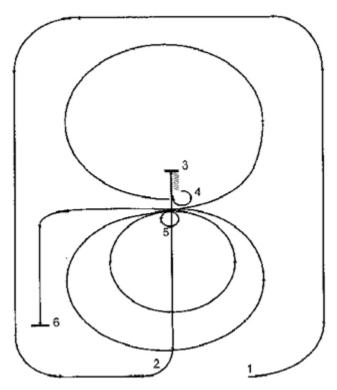
- 1. Extended jog along the side of arena, then to center
- 2. Begin lope at center of arena and lope left circle on left lead
- 3. Change leads at center of arena and lope right circle on right lead
- 4. Change leads and continue loping around end of arena
- 5. Once on the straight, increase speed and continue around end of arena
- 6. Stop and back
- 7. The MRAP Judges reserve the right to make alterations and/or additions to this pattern.

Pageant Divisions: Horsemanship Pattern 2



- 1. Circle the arena, on the left lead, at an extended lope
- 2. Guide left and lope down the center of the arena with moderate speed
- 3. Pass the center of the arena, stop and back to the center
- 4. Execute a 3/4 turn to the right and lope a circle, to the right, with moderate speed
- 5. Change leads and lope a circle, to the left, with moderate speed. After completing the circle, continue loping on the left lead toward the end of the arena
- 6. Stop and pause to show completion of pattern
- 7. The MRAP Judges reserve the right to make alterations and/or additions to this pattern.

Pageant Divisions: Horsemanship Pattern 3



- 1. Circle the arena, on the left lead, at an extended lope.
- 2. Guide left and lope down the center of the arena with moderate speed.
- 3. Pass the center of the arena, stop and back to the center.
- **4**. Execute a ¾ turn to the right and lope a circle, to the right with moderate speed.
- 5. Stop in the center, execute a 360° turn, to the left. Lope asmall slow circle, to the left, followed by a larger, faster circle to the left. At the center of the arena, rate back to the slower speed and continue loping on the left lead toward the end of the arena.
- 6. Stop and pause to show completion of pattern.
- 7. The MRAP Judges reserve the right to make alterations and/or additions to this pattern.